
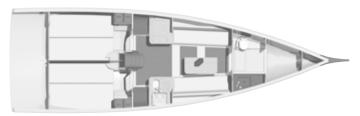


Sun Fast 3600





Provisional characteristics	
Overall length	11.25 m / 36' 10"
Hull length	10.80 m / 35' 5"
Waterline length	9.50 m / 31' 2"
Max beam	3,40 m / 11′2″
Displacement	4.950 kg / 10.913 lbs
Draft	3.55 m / 11′ 7″
Cabins	2
Berths	6
Engine	21 Hp / 15 KW
Water capacity	100 L / 26 US gal
Fuel Capacity	75 L / 20 US gal
Standard - sail area	69,8 m² / 751 Sq ft
CE Category (in progress)	A6 / B8 / C10
Architects	[ANDRIEU YACHT DESIGN]

CONSTRUCTION

HULL : Hull and structure infused in a one-shot process with balsa coring. GRP inner liner for furniture is glued with Plexus[®] and relaminated. **DECK :** Infusion deck with foam sandwich Infusion. Light-weight inner liner in saloon moulded mast bulkhead and watertight bulkhead forward.

COCKPIT / TRANSOM

- Large, central storage locker with access via a deck hatch,
- Cockpit bench seating forward with protective coaming,
- Gas bottle storage in cockpit,
- Storage for liferaft on supports at aft end of cockpit,
- 2 winch handle holders,
- Swim ladder on stern,
- 2 tillers in composite with handles, Manual bilge pump near helm,
- I navigation compass
- I navigation compass,

• Foot hold in centre of cockpit and near helm positions.

STEERING

- Double polyester rudders and stainless steel rudder stocks,
- Self-aligning rudder bearings.

RIGGING

- Deck-stepped mast,
- 2 levels of pushing spreaders 19/20 fractional,
- Stainless steel Dyform[®] shrouds,
- Adjustable backstay with returns to each helm,
- Forestay with hardware for hanked-on sail,Delivered without sails,
- Tricolour LED navigation lights on masthead.

RUNNING / RIGGING

- 2 multipurpose genoa halyards so that one can be used as the spinnaker pole uphaul,
- I doubled mainsail halyard with shackle,
- 2 masthead spinnaker halyards,
- 2 genoa sheets,
- 2 inhaulers for the genoa,
- I mainsheet with fine tune,
- I mainsail outhaul,
- Adjustment lines for mainsheet car and genoa cars,
- 2 reef lines,
- Rigid boom vang.

Sun Fast 3600

DECK HARDWARE

- Forward stainless steel pulpit,
- Composite bow sprit with fitting for mounting a gennaker furler,
- Aft stainless steel pushpits,
- 2 levels of lifelines with stainless steel stanchions,
- 2 mooring cleats without fairleads aft (on deck edge),
- 2 mooring cleats without fairleads forward (on deck edge),
- Anchor locker,
- Toerail moulded with the deck,
- Mainsail traveller track on cockpit floor,
- Harken deck hardware,
- Line jammers on coachroof for halyards and control lines,
- 2 winches Harken Performa for genoa and spinnaker,

- 2 winches Harken Quattro on coachroof for halyards and control lines,
- 2 turning blocks for genoa sheets,
- 2 tracks for genoa lead cars on sidedecks,
- Chainplates for shrouds on side of hull,
- Chainplates for backstay,
- Deck Step for mast with blocks,
- Handrails on coachroof.

COMPANIONWAY

- 3 steps with non-slip strips,
- Plexiglass door lockable from interior and exterior with air vents,
- Sliding GRP hatch,
- Ocean cover in GRP,
- Removable composite companionway for access to front of engine,
- Stainless steel handrails to each side of companionway.

ELECTRICAL PANEL

- Electrical panel for "Offshore" use,
- 12V plug,
- Fuel gauge and voltmeter for engine battery bank
- Voltmeter for house battery bank,
- I engine battery 50 Ah EXIDE and 2 house batteries 120 Ah EXIDE Dryfit.

CHART TABLE

- Chart table to port with storage within desk,
- Panel for mounting electronics, designed to be compatible with a laptop and tablet computers,
- Handrail.

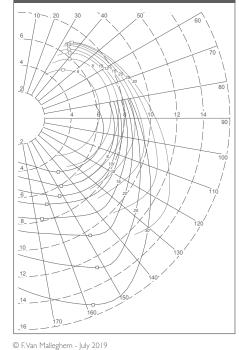
SALOON

- Table with folding leaves,
- 2 bench seats with back rest 2,00 m / 6'7" long,
 Storage under bench seats and behind back rests
- Fixed ports along coachroof,
- I opening deck hatch
- Cushions and back rests have removable covers - Sunbrella® Taupe
- Removable floorboards,
- 80 L / 21 US gal water tank under saloon seating.

GALLEY

- L-galley to starboard,
- Storage with countertop,
- Storage and access to through-hull,
- Stainless steel sink,
- Pressurised cold water tap,
- Seawater foot pump,
- Storage for flatware and rubbish bag mount
- Fixed port above galley,

Polar plots and data can be viewed at : www.jeanneau.com



- I burner hob,
- 60 L / 16 US gal icebox,
- Handrail in facade.

AFT CABINS

- Double berth 2,00 m / 6'7'' long,
- Mattresses with removable fabric covers,
- I large port opening into the cockpit per cabin,
- 2 fabric hanging lockers in each cabin,
- Complete access to engine compartment,
- Access to battery switches,
- Cabin doors of the same fabric as the hanging lockers,
- Holding tank.

HEAD COMPARTMENT

- Finished in GRP,
- Head access via sliding door in composite forward bulkhead,
- Sink with pressurised shower fixture,
- Drainage of compartment via bilge,
- I opening deck hatch,
- I marine head with manual pump.

FORWARD SECTION

• Composite watertight bulkhead with through access via deck hatch.

ENGINE

- Engine throttle in the cockpit with removable handle,
- Engine panel,
- Sound insulation for engine compartment,
- Access via removable companionway,
- Diesel engine Yanmar 3YM20C 21 HP,
- Saildrive SD20 transmission,
- 125 A alternator,
- 2-blade folding propeller Flex-o-Fold,
- Fuel filter,
- Raw water filter,
- Anti-siphon gooseneck,
- 75 L / 20 US gal roto moulded fuel tank.

Provisional specifications are non-contractual and can be changed or modified withour notice.

JEANNEAU - 32 avenue des Sables - CS 30529 - 85505 Les Herbiers Cédex FRANCE - Tél. (33) 2 51 64 20 20

MISCELLANEOUS

- Keel mixed lead / iron with an epoxy surface treatment,
- Owner's manual,
- 3 winch handles,
- All through-hulls are flush-mounted,
- Bilge sump.

Aft cabins:

carbon spinnaker pole,

• Headstay foil - Harken,

• Long, composite bow sprit

• Lee cloth kit for all berths,

• Electronics package,

• Straight lead keel.

Autopilot.

• Carbon-fibre mast,

HEADROOM

OPTIONS

- Companionway: 1,84 m / 6'
- Forward end of saloon: 1,75 m / 5'9''

• Running rigging for symmetrical spinnaker and

• Removable drum genoa furler - Harken,

• German sheeting with 2 additional winches

• Twin wheel steering in place of twin tillers

2 instrument repeaters mounted on mast,GPS at the chart table with WiFi router,

• Shorepower, 40 Ah battery charger and 2 additional 120 Ah EXIDE Dryfit batteries,

......2.03 m / 6'8''